
# MS(335-355)MB-60H Transparent Bifacial

335/340/345/350/355 WP







## **High customer value**

- · Lower LCOE (Levelized Cost Of Energy), reduced BOS (Balance Of System) cost, shorter payback time
- Lower guaranteed first year and annual degradation
- · Designed for compatibility with existing mainstream system
- · Higher return on Investment



# High energy yield

- Excellent IAM(Incidet Angle Modifier) and low irradiation performance, validated by 3rd party certifications
- · The unique design provides optimized energy production under inter-rowshading conditions



# **High reliability**

- · Minimized micro-cracks with innovative non-destructive cutting technology
- · Ensured PID resistance through cell process and module material control
- · Resistant to harsh environments such as salt, ammonia, sand, high temperature and high humidity areas
- Mechanical performance up to 5400 Pa positive load and 2400 Pa negative load
- · Class-C fire safety test passed







On-grid residential roof-tops

On-grid commercial/ industrial roof-tops



# High power up to 355W

- Large area cells based on 158mm silicon wafers and 1/2-cut cell technology
- Up to 21% module efficiency with high density interconnect technology
- Multi-busbar technology for better light trapping effect lower series resistance and improved current collection
















21%

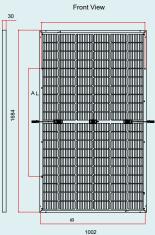
POSITIVE POWER TOLERANCE

~+5W



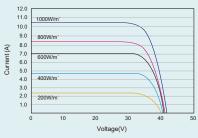
#### DIMENSIONS OF PV MODULE(mm)



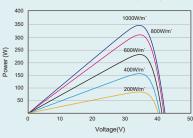


Back View

#### I-V CURVES OF PV MODULE(350W)



## P-V CURVES OF PV MODULE(350W)



#### ELECTRICAL DATA (STC)

Peak Power Watts-P <sub>MAX</sub> (Wp)*	335	340	345	350	355
Power Tolerance-P <sub>MAX</sub> (W)			0 ~ +5		
Maximum Power Voltage-V <sub>MPP</sub> (V)	33.9	34.1	34.3	34.5	34.7
Maximum Power Current-I <sub>MPP</sub> (A)	9.89	9.98	10.06	10.15	10.23
Open Circuit Voltage-Voc (V)	40.8	41.0	41.2	41.4	41.7
Short Circuit Current-Isc (A)	10.39	10.46	10.53	10.61	10.69
Module Efficiency $\eta$ m (%)	19.8	20.1	20.4	20.7	21.0

STC: Irradiance 1000W/m², Cell Temperature 25°C, Air Mass AM1.5. \*Measuring tolerance: ±3%

### ELECTRICAL DATA (NOCT)

Maximum Power-P <sub>MAX</sub> (Wp)	253	257	261	265	269	
Maximum Power Voltage-V <sub>MPP</sub> (V)	32.7	33.0	33.3	33.7	34.1	
Maximum Power Current-I <sub>MPP</sub> (A)	7.74	7.79	7.84	7.86	7.89	
Open Circuit Voltage-Voc (V)	40.1	40.4	40.7	41.1	41.6	
Short Circuit Current-Isc (A)	8.22	8.28	8.32	8.37	8.42	

NOCT: Irradiance at  $800 \text{W/m}^2$ , Ambient Temperature  $20^{\circ}\text{C}$ , Wind Speed 1m/s.

#### MECHANICAL DATA

Solar Cells	Monocrystalline
Cell Orientation	120 cells (6× 20)
Module Dimensions	1684× 1002 × 30 mm (66.29× 39.44 × 1.18 inches)
Weight	18.0 kg
Glass	3.2mm (0.13 inches), High Transmission, AR Coated Heat Strengthened Glass
Encapsulant Material	EVA/POE
Backsheet	Transparent
Frame	30 mm (1.18 inches) Anodized Aluminium Alloy
J-Box	IP 68 rated
Cables	Photovoltaic Technology Cable 4.0mm* (0.006 inches*), Portrait: N 300mm/P 300mm(11.02/11.02inches)
Connector	MC4

\*Please refer to regional datasheet for specified connector

## TEMPERATURE RATINGS

NOCT(Nominal Operating Cell Temperature)	43°C (±2°C)		
Temperature Coe°cient of PMAX	- 0.34%/°C		
Temperature Coe°cient of Voc	- 0.25%/°C		
Temperature Coe°cient of Isc	0.04%/°C		

## MAXIMUMRATINGS

Operational Temperature	- 40 ~ +85°C
Maximum System Voltage	1500V DC (IEC)
Max Series Fuse Rating	20A

## WARRANTY

12 year Product Workmanship Warranty 25 year Power Warranty 2% first year degradation 0.55% Annual Power Attenuation

## PACKAGING CONFIGUREATION

Modules per pallet: 36 pieces Modules per 40' container: 1014 pieces





CAUTION: READ SAFETY AND INSTALLATION INSTRUCTIONS BEFORE USING THE PRODUCT.

© 2021 Maysun Solar Co.,Ltd. All rights reserved. Specifications included in this datasheet are subject to change without notice.

Website: www.maysunsolar.com